
How to Start Learning English Free



To start learning English free, register, choose an English course and sign in.

These instructions will help you start **learning English free** with USA Learns. You will learn how to register, how to choose an English course to study, and how to Sign In next time.

On the USA Learns homepage you can:

- 1. Register (/student-registration)
- 2. Sign-in (/student-sign-in)



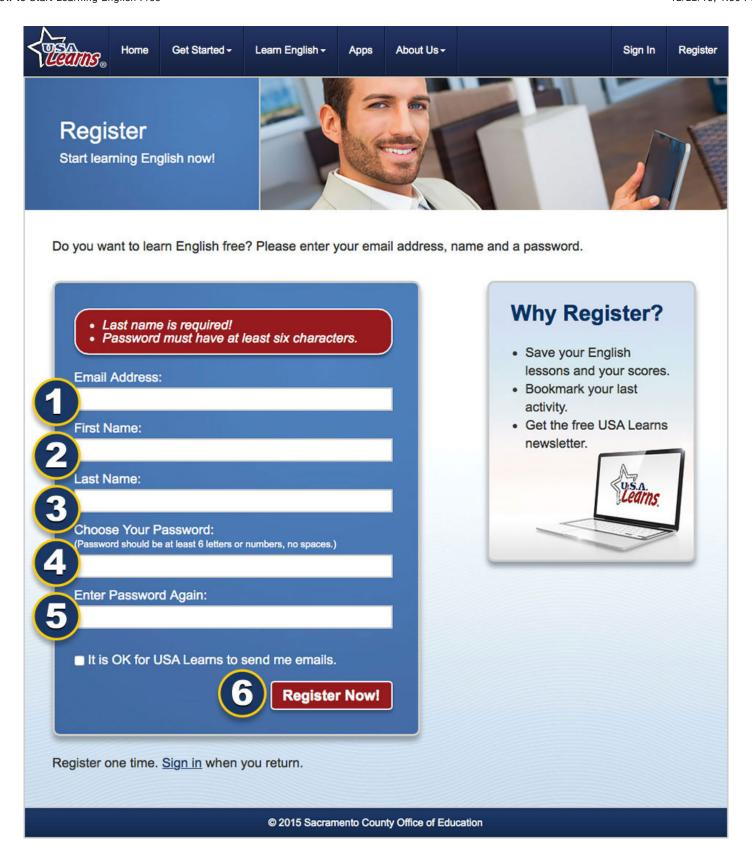
When you **register**, your work is saved and you will see your scores. You only have to register once. Registering on USA Learns is free and easy.

You will **Sign In** the next time you visit USA Learns. When you Sign In, you will be able to continue learning English free.

To register on the USA Learns site:

- 1. Enter your email address.
- 2. Enter your first name.
- 3. Enter your last name.
- 4. Think of a password. The password must have at least 6 letters or numbers or both. There can not be any spaces in your password.
- 5. Type the password in the last two boxes. Remember your password or write it down so you can sign in next time!
- 6. Click the Register Now button.

It's easy!



Next, you will choose an English course.

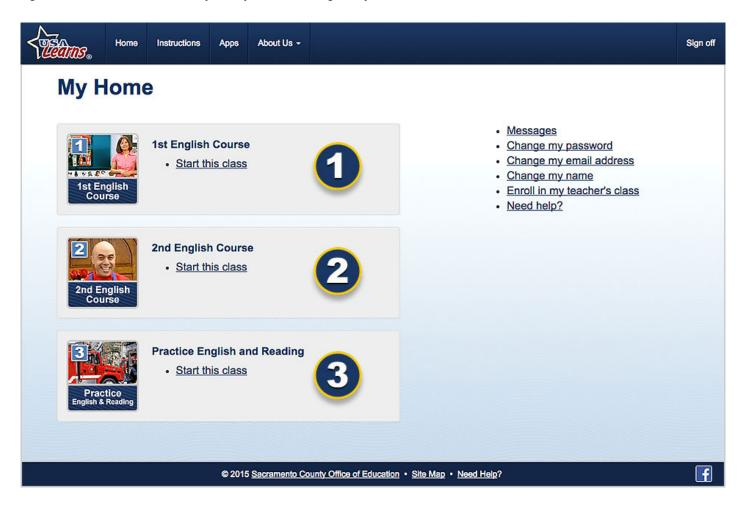
We recommend that anyone who wants to learn English free online start with the '1st English Course.' You will learn how to use the site and you will learn how to read, write and speak English if you start with the '1st Course.'

You are welcome to choose from any one of the three current courses. Think about your English skills before you select:

- 1. If you know a few English words and can read some English, you should choose '1st English Course.'
- 2. If you can speak and read English and know some English grammar, you should choose the '2nd English Course.'
- 3. If you can speak, read, and write in English and would like more practice, you should choose 'Practice English and Reading.'

You can select another course at any time.

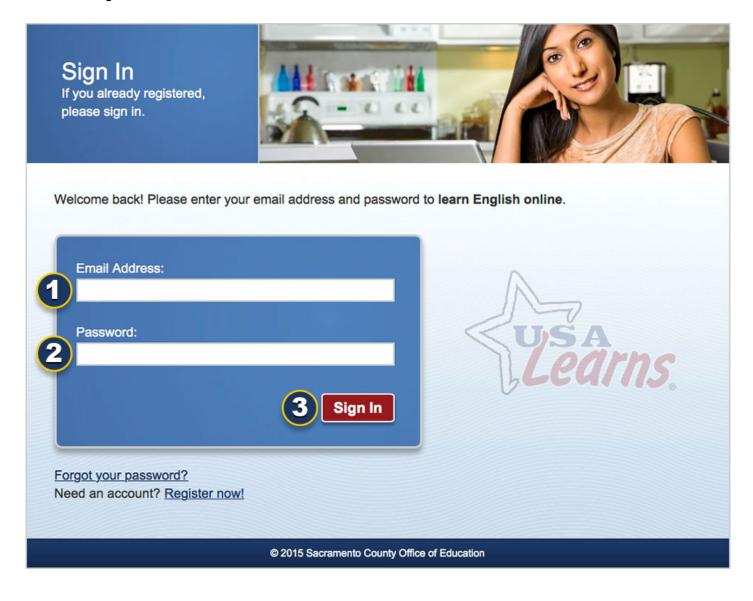
And if you have a teacher, you can **enroll in your teacher's class** by selecting the 'enroll in a class' link on the right. Then enter the class key that your teacher gives you.



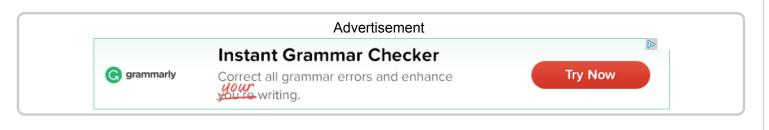
When you return to the site next time, you can continue with your English studies. Simply click **Sign In** on the USA Learns homepage. Remember, you only have to register once.

To Sign In on the USA Learns site:

- 1. Enter your email address.
- 2. Enter your password.
- 3. Click Sign In.



REGISTER NOW (/student-registration) to start learning English free with USA Learns!



© 2015 Sacramento County Office of Education (http://www.scoe.net) • Site Map (/usa-learns-site-map) • [http://www.facebook.com/usalearns) Need Help (/need-help-students)?

